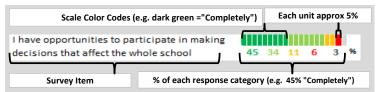
AMUNDSEN HS

MY VOICE, MY SCHOOL Parent/Guardian Survey 2014 Report

HOW TO READ THIS REPORT



MEASURE SCORES

 Scores are calculated by aggregating the response items in that measure, giving more weight to those reponse items that are harder to agree with.

• Because schools are compared to other schools in the district, performance may be labeled "weak" despite having a majority of positive responses to individual items.

SCORE SCALE 80-100 VERY STRONG STRONG NEUTRAL WFAK

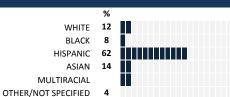
0-19 VERY WEAK

RESPONSE RATE

My School's Response Rate 32%

- Results not reported for schools with a response rate less than 30%
- Results not reported for subgroups of less than 10; however, subgroup responses are included in school's aggregate ("All") results.
- · Response rate estimated by dividing the school's April 2014 enrollment by total number of children parents report having at the school.

SURVEYED PARENT RACE



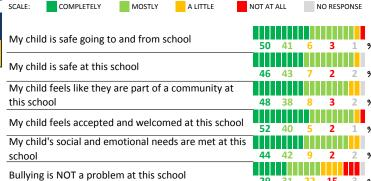
SCHOOL RECOMMENDATION

My School's Average Score

8.0

SCHOOL SAFETY

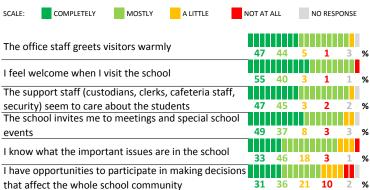
How much do you agree with the following statements about your child's school?



SCHOOL COMMUNITY

My School's Score	40	NEUTDAL
My School's Score	49	NEUTRAL

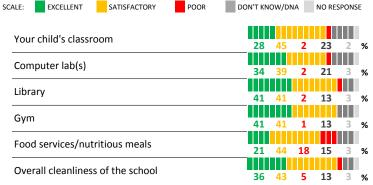
How much do you agree with the following statements about your child's school?



QUALITY OF FACILITIES

My School's Score	46	NEUTRAL
-------------------	----	---------

How would you rate the quality of the following facilities at your school?



PARENT-TEACHER PARTNERSHIP

How much do you agree with the following statement	s abou	ıt yol	ır chi	ld's		
teacher?						
SCALE: COMPLETELY MOSTLY A LITTLE	NOT AT	ALL	N	IO RESF	ONSE	
The teacher(s) respects me	65	29	4	1	2	%
The teacher(s) does his or her best to help my child						/•
learn		33	7	1	2	%
The teacher(s) always has my child's best interest in			mí.	ı	ı İ	/0
	55	25		-	1	%
mind		33			rii.	70
I am comfortable sharing my concerns with this		27		Щ	, i	۰,
teacher(s)	21	3/	8			%
My child can learn a lot from this teacher(s)						
		41	6	1	1	%
My child will be more successful as an adult because						
of this teacher(s)	44	43	9	3	1	%
The teacher(s) let me know what they are working						
on in class	37	36	18	8	1	%
The teacher(s) contacts me personally to discuss my						
child (strengths, weaknesses)		31	15	16	2	%
The teacher(s) provides suggestions for how to						
support my child in school	39	35	15	10	1	%

ADDITIONAL ITEMS

How much do you agree with the following statements?

I feel like grading practices in this school are fair 42 45 7 2 3 The children at this school respect the school staff 40 49 6 2 3		SCALE: COMPLETELY	MOSTLY A LITTL	E NOT AT ALL	NO RESPONSE	
opportunities. 35 41 15 6 3 I feel like grading practices in this school are fair 42 45 7 2 3 The children at this school respect the school staff 40 49 6 2 3	•					
I feel like grading practices in this school are fair 42 45 7 2 3 The children at this school respect the school staff 40 49 6 2 3			's summer learning			
The children at this school respect the school staff 42 45 7 2 3	•	opportunities.		35 41	. 15 6 3 %	
The children at this school respect the school staff 42 45 7 2 3	I feel like grading practices in this school are fair			air		
40 49 6 2 3	,	Treet like grading practic	es ili tilis scrioor are i	42 45	7 2 3 %	
40 49 6 2 3		The children at this scho	al respect the school	ctoff		
School ID - 609695 Network - Network 2	,	The children at this scho	of respect the school	40 49	6 2 3 %	
SCHOOL B COSCSS HELICIA HELICIA		School ID - 609695	Network - Netv	vork 2		



Office of Accountability

November 2014